


Department of Human Services Board Meeting February 10, 2021



Tom C. Rawlings
Director



FY 2021 Amended Budget

FY 2021 Amended Budget | Governor's Recommendation

Adoption Services

 1257 - Recognize \$3,479,448 in state fund savings from the enhanced Federal Medical Assistance Percentage (FMAP) during the COVID-19 Public Health Emergency and utilize funds for adoptions caseload growth.- \$0

DFCS Administration

1305 - Recognize savings from the enhanced Federal Medical Assistance Percentage
 (FMAP) during the COVID-19 Public Health Emergency and transfer \$412,940 in state funds
 from the Out-of-Home Care program for a projected deficit in the Supplemental Nutrition
 Assistance Program (SNAP) Electronic Benefits Transfer (EBT) contract due to an increase in
 SNAP cases related to the COVID-19 Public Health Emergency. - \$412,940

Federal Eligibility Benefit Services

• 1344 - Increase funds for Office of State Administrative Hearings (OSAH) adjudication services to reflect a change in billing methodology. - \$750,000

FY 2021 Amended Budget | Governor's Recommendation

- Federal Eligibility Benefit Services (Cont.)
 - 1345 Provide funds to begin the implementation of the Patients First Act (2019 Session). \$707,702

Out-of-Home Care

- 1355 Reduce funds to reflect the enhanced Federal Medical Assistance Percentage (FMAP) during the COVID-19 Public Health Emergency. (\$2,245,582)
- 1356 Recognize savings from the enhanced Federal Medical Assistance Percentage (FMAP) during the COVID-19 Public Health Emergency and transfer \$412,940 in state funds to the Departmental Administration program for a projected deficit in the Supplemental Nutrition Assistance Program (SNAP) Electronic Benefits Transfer (EBT) contract due to an increase in SNAP cases related to the COVID19 Public Health Emergency. (\$412,940)



FY 2022 Budget

FY 2022 Budget | Governor's Recommendation

- Adoption Services
 - 1421 Increase funds for caseload growth in adoptions. \$4,517,500
 - 1422 Increase funds to reflect an adjustment in the Federal Medical Assistance Percentage (FMAP) from 67.03% to 66.85%. \$114,265
- Child Abuse and Neglect Prevention
 - 1434 Recognize \$1,135,678 in marriage and divorce fee collections for the Children's Trust Fund for child abuse and neglect prevention. **\$0**
- Federal Eligibility Benefit Services
 - 1521 Increase funds to reflect an adjustment in the employer share of the Teachers Retirement System from 19.06% to 19.81%.- \$398

FY 2022 Budget | Governor's Recommendation

- Federal Eligibility Benefit Services (Cont.)
 - 1522 Increase funds for Office of State Administrative Hearings (OSAH) adjudication services to reflect a change in billing methodology. \$750,000
 - 1523 Provide funds to begin the implementation of the Patients First Act (2019 Session).
 \$943,603

Out-of-Home Care

- 1533 Decrease funds to reflect savings from a reduction in Out-of-Home Care utilization due to a decline in average monthly placements. (\$14,369,249)
- 1534 Increase funds to reflect an adjustment in the Federal Medical Assistance Percentage (FMAP) from 67.03% to 66.85%. \$80,069

FY 2022 Budget | Governor's Recommendation

- Out-of-Home Care (Cont.)
 - 1535 Increase funds to reflect the loss of Title IV-E funds associated with the October 1, 2021 implementation of the Family First Prevention Services Act and the statewide transition to increased family-based placement settings. \$6,577,151

Questions

Tom C. Rawlings Director, DFCS

Tom.Rawlings@dhs.ga.gov

Office | 404.463.9234

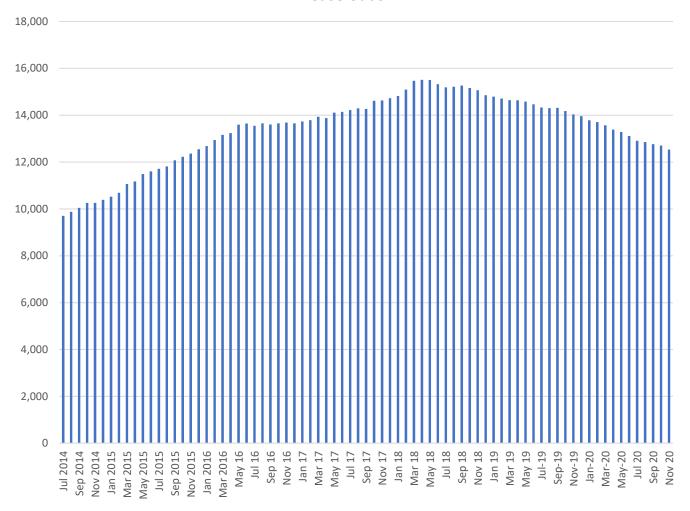
Clifford O'Connor Chief Financial Officer, DFCS

Clifford.O'Connor@dhs.ga.gov

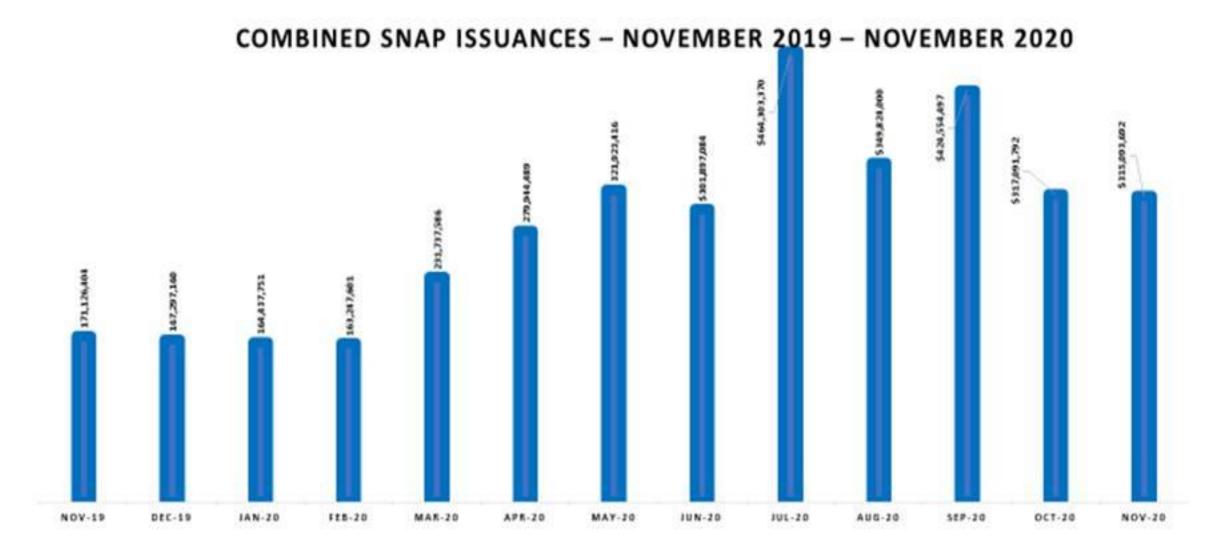
Office | 404.463.1005

Foster Care (Excluding 18 and Over)
Caseloads





DIVISION OF FAMILY & CHILDREN SERVICES



Total amounts include regular SNAP on-going/daily issuances and P-SNAP issuances. P-SNAP is the COVID-19 emergency allotment. P-EBT is the allotment for children eligible for the free/reduced school lunch program.

March 2020 includes regular SNAP and monthly P-SNAP (\$63,750,742).

- April 2020 includes regular SNAP and monthly P-SNAP (\$71,688,274).
- May 2020 includes regular SNAP, monthly P-SNAP (\$77,976,133) and P-SNAP sweeps for prior months totalling \$30,688,486.
- June 2020 includes regular SNAP and monthly P-SNAP including sweeps totaling \$80,701,289].
- July 2020 includes regular SNAP, monthly P-SNAP including sweeps totaling \$83,347,423 and P-EBT totaling \$155,854,018 (including mass issuance for SNAP families)
- August 2020 includes regular SNAP, monthly P-SNAP including sweeps totaling \$84,933,741, and P-EBT totaling \$33,937,002.

March 2020 – November 2020 Issuances STATEWIDE



P-SNAP issuances began in March 2020. P-EBT Issuances began in July 2020 and ended in September with final issuance of \$89,770,640. May — November 2020 P-SNAP issuances include monthly P-SNAP and weekly P-SNAP sweeps. Regular Issuances include both on-going and daily issuances.