Child Welfare

Outcome Measures & Results April 2013 (Reflects data as of February 28, 2013)









Federal Regulations & Data

Definitions and Data Sources

SAFETY 1 – Children are first and foremost, protected from abuse and neglect.

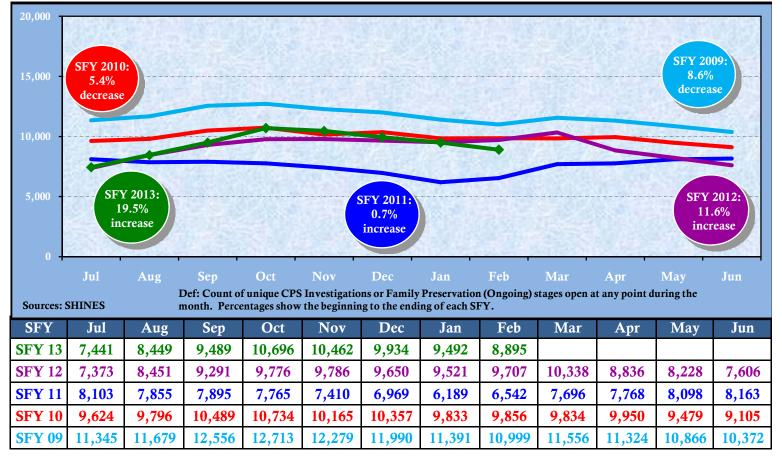
Definitions and Data Sources cont...

PERMANENCY 1 – Children have permanency and stability in their living situations.

Count of unique children in foster care or adoptions stages open at any point during the month and cases active at some time during the month. This population may include children not in DFCS custody. Sources: Internal Data System, SHINES Count of unique children who were in the legal custody of DFCS at some point during the month, including those 18 years of age and older. Excludes Aftercare, ICPC, Placement services to parents, and Boarding County. Source: SHINES Figure 7: Children in the Legal Custody of DFCS Under the Age 18......4 Count of unique children who were in the legal custody of DFCS at some point during the month under the age 18. Excludes Aftercare, ICPC, Placement services to parents, and Boarding County. Source: SHINES Percentage of children who exited care during the month through reunification with their family that reunified in less than 12 months from the date of their removal. National Standard: greater than or equal to 76.20% Source: SHINES Number of children who have entered foster care and number of children who have exited foster care during the month. Total children at end of month show the number of children on the last day of the month. Source: SHINES Of all the children who entered foster care, the percentage that were discharged from a previous placement within 12 months of the current foster care placement. National Standard: less than or equal to 8.60% Source: SHINES Of all children in DFCS custody, the percentage that are placed with a relative or a relative foster home. State Target: greater than or equal to 30.00% Source: SHINES The number of children whose adoption was finalized. Source: SHINES

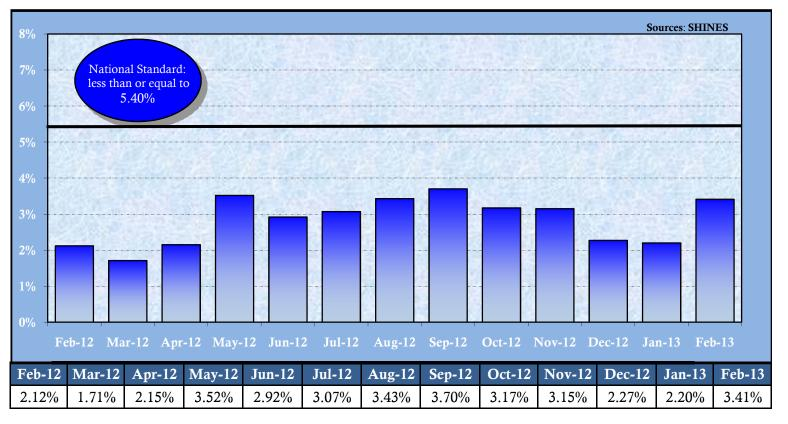
SAFETY-RELATED OUTCOMES

Number of Child Protective Services Cases (includes Investigations and Family Preservation cases)



Recurrence of Substantiated Child Maltreatment (February 2012 – February 2013)

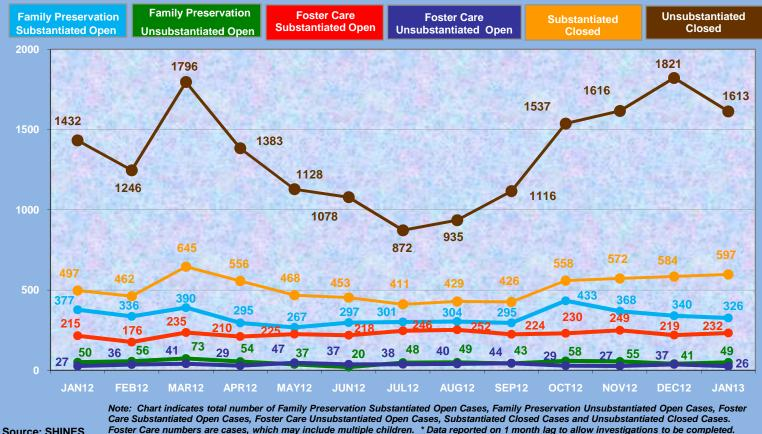
Def: Of all children who were victims of substantiated maltreatment in the first <u>6 months</u> of the year, the percentage that had a substan. report of maltreatment within the following 6 months. This is calculated with a two-month lag.



Disposition of Child Abuse and Neglect Reports (February 2013)



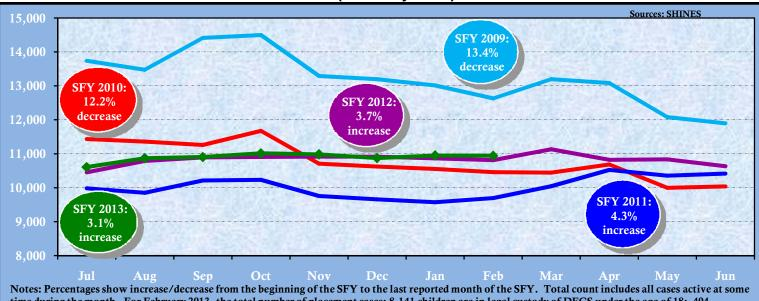
Disposition of Child Abuse and Neglect Reports (February 2013)



Source: SHINES

PERMANENCY- RELATED OUTCOMES

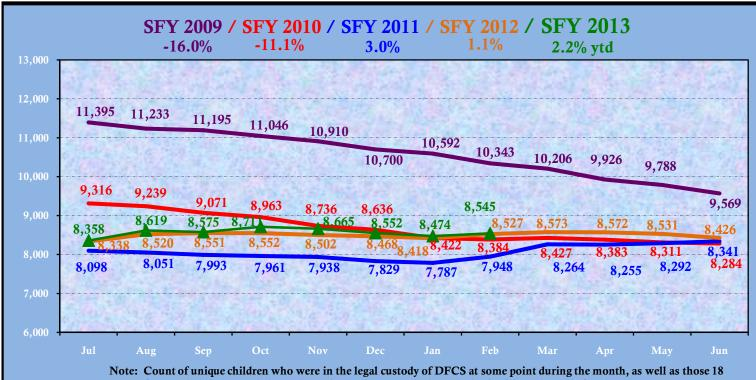
Number of Child Placement Services Cases (February 2013)



time during the month. For February 2013, the total number of placement cases: 8,141 children are in legal custody of DFCS under the age of 18; 404 children are in Extended Youth Services (youth in care age 18 and over); 2,399 were Relative Placements and ICPC Children in placement in Georgia at any point in time during the month.

SFY	Jul	Aug	Sep	Oct	Nov	Dec	Jan	Feb	Mar	Apr	May	Jun
SFY 13	10,610	10,871	10,907	11,016	10,984	10,875	10,951	10,944				
SFY 12	10,457	10,788	10,893	10,908	10,917	10,919	10,863	10,813	11,135	10,823	10,839	10,634
SFY 11	9,985	9,853	10,215	10,234	9,758	9,660	9,572	9,698	10,047	10,526	10,355	10,419
SFY 10	11,437	11,362	11,260	11,676	10,708	10,625	10,552	10,462	10,446	10,687	9,997	10,041
SFY 09	13,739	13,479	14,417	14,499	13,292	13,198	13,014	12,632	13,201	13,086	12,081	11,898

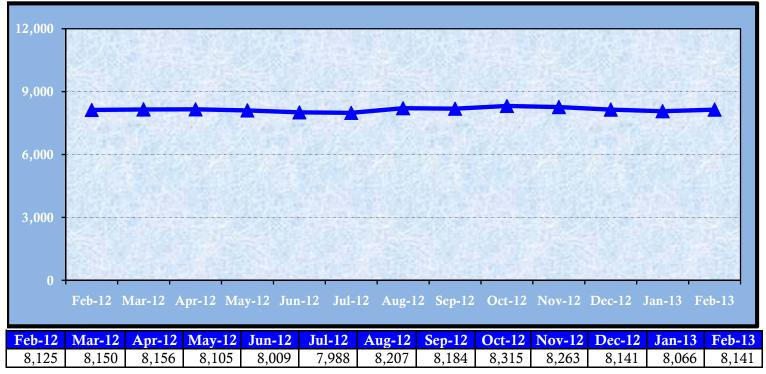
Number of Children in the Legal Custody of DFCS (February 2013)



Source: Shines Source

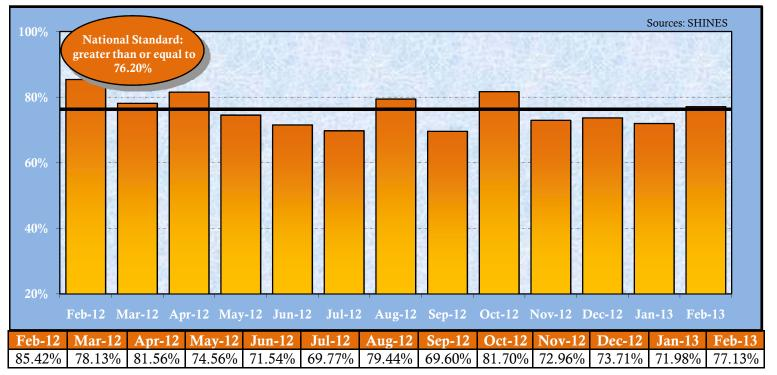
Children in the Legal Custody of DFCS Under the Age of 18 (February 2012 - February 2013)

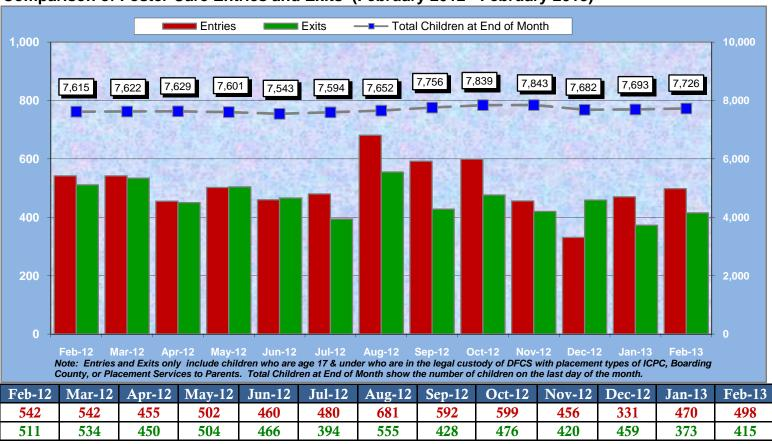
Def: Count of unique children who were in the legal custody of DFCS at some point during the month under the age 18. Excludes Aftercare, ICPC, Placement services to parents, and Boarding County.



Length of Time to Reunification (February 2012 - February 2013)

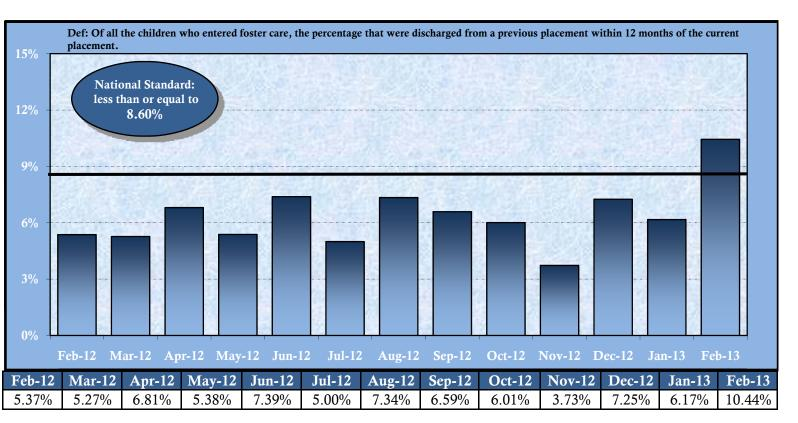
Def: Percentage of children who exited care during the month through reunification with their family that reunified in less than <u>12 months</u> from the date of their last removal.





Comparison of Foster Care Entries and Exits (February 2012 - February 2013)

Foster Care Re-Entry Rate (February 2012 - February 2013)

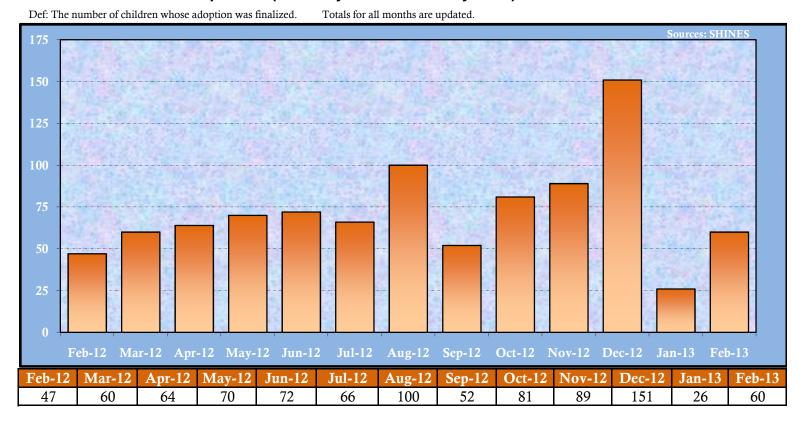


Percent of Children Placed with Relatives (February 2012 – February 2013)



Def: Of all children in DFCS custody, the percentage that are placed with a relative or relative foster home.

Number of Finalized Adoptions (February 2012 – February 2013)



Federal Regulations and Data